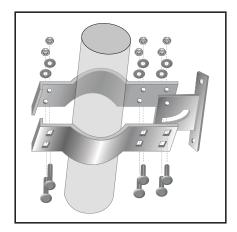
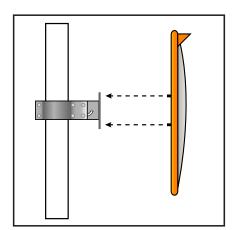


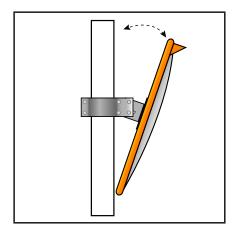
DELUXE TRAFFIC MIRROR INSTALLATION GUIDE

Pole Mounting with Clamp Bracket:

- 1. Decide the appropriate place to site the mirror on 3" pole.
- 2. Fix clamp and mirror mount assembly to the pole.
- 3. Make sure adjustment slot is to the bottom.
- 4. Fix the mirror to the clamp bracket.
- 5. Once the desired position has been found, tighten the bolts and nuts.







Call: 781-344-8459

Email: enquiry@convexmirrorshop.com



Wall Adaptors are not included with the DeLuxe Stainless Steel Mirror Range but are

- 1. Decide the appropriate place to site the mirror (on a flat surface) and fix the Wall Adaptor using suitable hardware.
- 2. Fix the clamp and mirror mount assembly to the Wall Adaptor making sure the slot is to the bottom.
- 3. Fix the mirror face to the clamp bracket.

Wall Mounting with Optional Wall Adaptor:

available to be purchased separately.

4. Once the desired position has been found, tighten the bolts and nuts.

